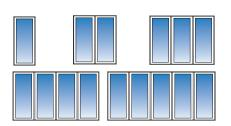
### The Alside Lifetime Limited Warranty

Casement and Awning Windows are made by Alside, a recognized leader in product innovation, manufacturing excellence and uncompromising quality control. That's a reputation you can count on, from the day



your windows are installed until the day you sell your home. And to make your buying decision easier, Alside backs all casement and awning windows with its Lifetime Limited Warranty<sup>\*\*</sup>... one of the strongest in the industry.





Multiple casement windows are available in a continuous mainframe with two, three, four or five-lite configurations. Virtually any combination of fixed-lites, with hinged-left or hinged-right operating casement windows are available.



Multiple awning windows are also available in a continuous mainframe. Stack two or three awning windows, or pair with a fixed-lite window.









Bow Windows



Bay Windows



Sliding Patio Doors

### Window products for every architectural need.

For a variety of looks from traditional to contemporary, no matter what the application is, Alside Window Systems has you covered. Choose from a complete product line that offers Single-Hung, Double-Hung, Sliding, Swing & Clean, Bay and Bow, Garden, Picture and Specialty Shape Windows and Sliding Patio Doors. You'll find that the combination of many styles and configurations will work well to enhance your home's appearance.



Alside PO Box 2010 Akron, Ohio 44309 1-800-922-6009 www.alside.com

Garden Windows



© 2011 Alside. Alside and ClimaTech are registered trademarks of Alside. Intercept is a registered trademark of PPG Industries. \*It is always suggested to consult your tax planner and review all IRS guidelines. Alside nor its representatives shall act as a tax advisor. 'Insulated Glass (IG) units that require capillary tubes may experience some argon gas depletion. \*\*A written copy of the warranty is available by writing to: Warranty Department, PO Box 2010 Akron, Ohio 44309. Colors are reproduced by lithographic process and may vary slightly from colors of actual product. All specifications and designs subject to change without notice. Printed in USA 12-11/15M/OP 75-2809-01





# Casement Windows Custom-Made Casement and Awning Windows



## An Energy-Efficient Design With Classic Good Looks



Simple beauty and superior design shine through in every Alside Casement and Awning Window. These styles feature a maximized glass area for an elegant appearance and a wide open view.



Alside Casement Windows provide your home with a stunning accent that adds value and aesthetic appeal to everything from your living room to a well-designed kitchen.



## ClimaTech<sup>®</sup>... your solution for increased window performance.

For maximum energy savings, upgrade your Alside Casement and Awning Windows with a ClimaTech insulating glass package, featuring Low-E glass, argon gas<sup>†</sup> and the PPG Intercept<sup>®</sup> Warm-Edge Spacer System. The superior thermal performance of this insulating glass unit can help lower your energy costs while further reducing the consumption of fossil fuels. Many ClimaTech insulating glass packages meet the latest ENERGY STAR<sup>®</sup> requirements. Consult your window professional for the optimal glass package required for your home and climate zone.

## What makes the ClimaTech insulated glass package so effective?

Since 80% of a window is glass, substantial heating and cooling savings come from improved glass performance.

- Our combination of UV-filtering Low-E glass, argon gas and the Intercept Warm-Edge Spacer System dramatically enhances energy efficiency. Together they can cut the damaging effects of the sun, which can lead to the fading of carpets, curtains and furniture, by an additional 72% over clear insulated glass units.
- In winter, a warmer glass temperature is maintained, increasing the R-Value up to 104%.
- In summer, up to a 49% reduction in solar heat gain helps reduce air-conditioning costs.



Alside offers a variety of ENERGY STAR qualified products. Consult your window professional for the optimal glass package required for your home and climate zone.

## An Eco-Friendly Choice

Go Green

Exceptionally energy-smart and weathertight, Alside Windows not only reduce fuel consumption needed to heat and cool homes, they also boast a long service life and achieve optimal material use and minimal waste in production. Virtually all in-plant vinyl scrap is recycled into other useful products, further reducing the environmental impact of waste. And because vinyl never needs to be painted, it helps eliminate paint, stain and other maintenance-related products from entering the waste stream or releasing volatile organic compounds (VOCs) into the atmosphere. Vinyl windows also are eco-friendly because vinyl resin is derived largely from common salt – a sustainable and abundant areen W/ natural resource!1 product

<sup>1</sup> Source: A Clear View – Vinyl Windows and the Environment. American Architectural Manufacturers Association (AAMA) & The Vinyl Institute (VI). March 2007

### May Qualify for Tax Credits!

### Take advantage of temporary tax credit incentives.

When you purchase new products that meet energy efficiency guidelines you may be eligible to take advantage of temporary tax credit incentives. Alside Casement and Awning Windows with various ClimaTech insulating glass packages may qualify for valuable tax savings. Please see your Alside Sales Representative for more information and visit *www.energystar.gov* for complete details.

TAD

CREDITS



USGBC and related logo is a trademark owned by the U.S. Green Building Council and is used by permission.



## Casement Windows: A Refined Clean-Line Design

## State-of-the-Art Performance

Alside Casement Windows are available in up to five units within a single mainframe (right).

The slimmest profile in the industry offers a better -view from anywhere in your home.

One simple way to add drama to any room is by bringing in more natural light and a larger, more open view of the outdoors. That's exactly what Alside Casement Windows deliver. The slimline-designed frame is among the narrowest in the industry - maximizing the glass area for a generous infusion of beautiful daylight. Add to that, a narrow jamb which replicates that of a wood casement window for authentic handcrafted appeal. In addition to this elegant appearance, each Alside Casement Window features:

- A smooth, easy-to-operate heavyduty positive crank mechanism that eliminates the need to strain and force windows open.
- Stainless steel hardware that provides years of trouble-free hinge operation.
- An energy-efficient custom design with double compression bulb seal to protect against air and water infiltration.
- Maintenance-free frames and sashes that make every window carefree . . . for life.
- Available in a continuous mainframe with multiple-lite configurations.
- A lifetime limited warranty<sup>\*\*</sup> that covers your investment from top to bottom.
- Optional glass breakage warranty.



this sleek fold away

or curtains.

crank handle won't get caught up in blinds



A low-profile, single-lever locking handle adds to the ease of operation.



Sturdy stainless steel hinge system for years of trouble-free opening and closing.

Every Alside Casement Window is designed to provide your home with an attractive finish while delivering unsurpassed energy efficiency.


- 1. Vinyl frame and sashes will never chip, peel, crack or warp. Made with premium raw materials, the vinyl color is formulated throughout so the beautiful luster lasts.
- 2. Multi-chambered sash and mainframe create insulating air spaces for thermal efficiency.
- 3. Step-down frame with inner compression bulb seal provides a tight seal even during inclement weather conditions.
- 4. Fully fusion-welded sash and mainframe add strength and rigidity. Tough, extra-thick extrusion walls provide the ultimate in durability.
- 5. Insulated glass unit featuring double-strength glass with optimal air space improves energy saving performance year-round.
- 6. PPG Intercept Warm-Edge Spacer System maximizes thermal efficiency and the life of the insulated glass unit.
- 7. Beveled exterior sash design enhances installation aesthetics for every architectural style.
- 8. Metal-reinforced operating and locking attachment provides strong, dependable hardware operation.
- 9. Stainless steel hardware ensures years of trouble-free hinge operation.
- 10. Heavy-duty operating hardware allows windows to be cleaned from inside your home while providing smooth reliable operation - even on extra-large window units.

### Plus these additional features:

- Multi-point locking system provides positive locking and added security along the entire window jamb.
- · Low-profile, single-handle positive locking system ensures ease of operation.
- Color-coordinated hardware gives windows a beautiful, clean look.
- Fully extruded overlapping screen frame for maximum worry-free ventilation.

### Enhance your casement and awning windows with these options:

- ClimaTech insulated glass packages featuring Low-E glass and Intercept Warm-Edge Spacer System for enhanced insulating performance.
- Classic, contoured or brass grids placed between the glass panes for easy cleaning.
- Specialty V-grooved glass for a truly custom look.



## Awning Windows: Open Your Home to the Outdoors

## Decorative Options

## Enjoy the classic elegance of Alside Awning Windows.

Add the perfect touch of character and charm to your home with Alside Awning Windows. The unique design of this expertly crafted window will impart a bold statement of style and dimension to any room while allowing ample ventilation. Couple that with easy operation and stateof-the-art engineering and you'll have a window system that's built for a lifetime of enjoyment. In addition to the beautiful accent and curb appeal they lend to your home, each Alside Awning Window also features:

- A beveled exterior sash design that creates the appearance of a larger glass area with an attractive slimline look.
- Stainless steel hardware that provides years of trouble-free hinge operation.
- Fully extruded overlapping screen frame for maximum ventilation.
- A dual-point locking system for a safe secure fit.
- Available in a continuous mainframe with multiple-lite configurations.
- Combine awning and fixed-lite windows to add striking beauty and increased visibility.
- A lifetime limited warranty<sup>\*\*</sup> that makes your investment a perfect fit for your home.
- Optional glass breakage warranty.



Sturdy stainless steel hinge system for years of trouble-free opening and closing.



Awning windows feature a dual locking system on each side of the window.







Totally revamp and enhance the look of any room with the addition of Alside Awning Windows. They easily combine with fixed picture windows to let in the fresh breeze while keeping the weather out.

### Colors and Finishes

Interior finishes include white and beige, as well as laminate woodgrains in white, soft maple, rich maple, light oak, dark oak, foxwood and cherry. All interior woodgrains have a white or beige exterior - except white woodgrain, which is available in a beige exterior only.

Exterior choices include white and beige, as well as special finishes in Architectural Bronze, Hudson Khaki, Desert Clay, English Red, Forest Green, American Terra and Castle Gray. All special finishes shown have a white interior; American Terra is also available in a beige interior.

### Grid Options

Designer grids lend an added measure of style and dimension to your windows. All grids are enclosed within the insulated glass unit for easy cleaning.

Choose from our selection of beautiful grid profiles and patterns to design the ideal window for your home:

Classic Grids - available in Colonial, Diamond, Craftsman, Prairie and Double Prairie patterns

Contoured Grids - available in Colonial, Prairie and Double Prairie patterns

Gold Tone Brass Grids - available in Prairie and Double Prairie patterns

Narrow Brass Grids - available in a Colonial pattern

### V-Grooved Cut Glass

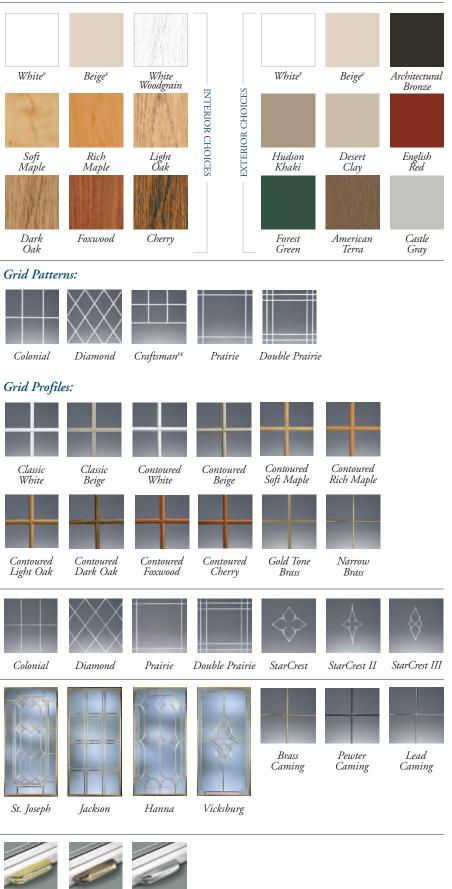
Add a cut or polished glass pattern to your casement and awning window for the perfect touch of elegance.

### Authentic Beveled-Leaded Glass

These options add elegance and distinction to any home. All leaded glass is crafted using hand-cut glass, crystal bevel clusters, and hand-soldered camings. Available in four attractive glass styles to suit your architectural décor. Select a caming metal to match your taste brass, pewter or lead.



Enhance the appearance of your casement and awning windows with an optional decorative foldaway handle.





Antique Brass

Brushed Chrome